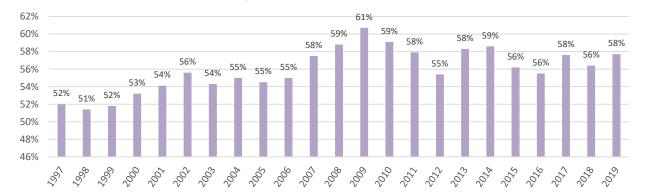
## REPEAT VISITORS ISLANDS OF THE BAHAMAS 1997-2019

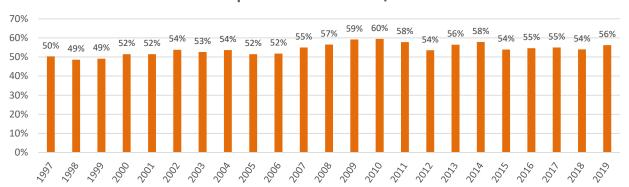
Repeat Visitors																							
	1997	1998	1999	2000	2001	2002	2003	2004	2005	2006	2007	2008	2009	2010	2011	2012	2013	2014	2015	2016	2017	2018	2019
Nassau/ P.I.	50%	49%	49%	52%	52%	54%	53%	54%	52%	52%	55%	57%	59%	60%	58%	54%	56%	58%	54%	55%	55%	54%	56%
Grand Bahama	49%	51%	53%	50%	51%	52%	51%	52%	53%	55%	54%	57%	59%	52%	54%	54%	57%	51%	47%	45%	57%	56%	51%
Out Islands	64%	64%	56%	64%	69%	69%	67%	64%	65%	66%	67%	69%	68%	65%	61%	64%	65%	66%	70%	66%	65%	65%	66%
All Bahamas	52%	51%	52%	53%	54%	56%	54%	55%	55%	55%	58%	59%	61%	59%	58%	55%	58%	59%	56%	56%	58%	56%	58%

Source: Tour Operator and Media Exit Survey Reports, Bahamas Ministy of Tourism Research and Statistics Department

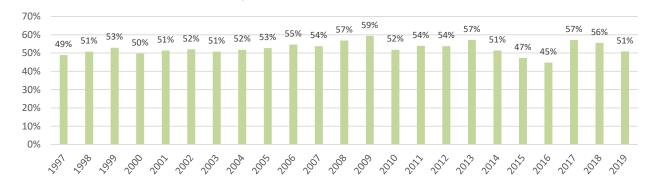
### **Repeat Visitors: All Bahamas**



# Repeat Visitors: Nassau/ P.I.



### **Repeat Visitors: Grand Bahama**



### **Repeat Visitors: Out Islands**

